

Hawaii Medical College's

Safety & Security Reference Book

September 2024

Table of Contents

| SAFETY AND SECURITY CALL LIST - | Page 3 |
|--|---------|
| BUILDING INFORMATION - | Page 4 |
| TRESPASSING OR LOITERING PROCEDURES - | Page 5 |
| | |
| TEMPORARY RESTRAINING ORDERS (TRO) PROCEDURES - | Page 6 |
| DISRUPTIVE OR SUSPICIOUS INDIVIDUAL PROCEDURES - | Page 7 |
| FIRE EVACUATION PROCEDURES - | Page 8 |
| EMERGENCY ACTIONS EXIT/EGRESS PLANS - | Page 9 |
| BOMB THREAT, SUSPICIOUS PACKAGE OR EXPLOSION - | Page 11 |
| ACTIVE SHOOTER ON CAMPUS - | Page 12 |
| EMERGENCY PREPAREDNESS - | Page 13 |
| DISRUPTION TO INSTRUCTION/CLASS ACCESS - | Page 14 |
| SUMMARY - | Page 15 |

SAFETY AND SECURITY CALL LIST

| Emergency | 9-1-1 |
|----------------------------------|---|
| Campus Security | (808) 990-0678 (Normal Business Hours) (808) 271-4953 (After Business Hours) |
| Building Security (5pm – 7am) | (808) 271-4953 |
| Parking (Elite Parking) | (808) 734-7559 |

BUILDING INFORMATION

| Building Management Office Information: | Elevator Operating Hours: |
|--|--|
| 1221 Kapiolani & Parking Structure Red Tail Acquisitions 1221 Kapiolani Blvd. Suite 302 Honolulu, HI 96814 (808)593- 8996 Office Hours Monday- Friday 8:30 am- 5:00 pm | Monday-Friday 6:00a.m – 7:00p.m. Saturdays 6:00am – 3:00p.m. Sundays & Holidays CLOSED *Building security can be contacted after hours (5:00pm – 7:00am) for elevator access assistance. |
| Building Operating Hours: | Parking Hours: |
| Normal Building Working/Operating Hours: Monday – Friday 6:00 a.m. – 6:00 p.m. Saturdays 6:00 a.m. – 3:00 p.m. Sundays & Holidays CLOSED | Monday- Saturday 6:00a.m 10:00p.m. Sunday 6:00a.m 10:00p.m. (Free parking) *Visitors parked in the lot after midnight will not have access until the following morning at 6:00a.m. *Security closes gates to the parking garages at midnight for safety reasons. |

TRESPASSING OR LOITERING PROCEDURES

Hawaii Medical College strives to place student safety first. The Protocol steps listed below are if you encounter an individual, you may feel out of place, loitering, or wondering about HMC's Campus. At any point you feel unsafe on campus, ALWAYS refer to HMC's <u>SAFETY AND</u> <u>SECURITY CALL LIST</u> (included above on Page 3) and notify the proper authorities.

- I. If you feel comfortable in approaching a loitering or trespassing individual:
 - a. If you feel comfortable in doing so, determine if they have a legitimate reason to be on campus.
 - b. Ask them the 5 "W" questions (Who, What, When, Where, and Why).
 - c. After making contact, if the individual has no legitimate reason for being on Campus, politely ask them to leave if they have no legitimate reason for being on campus or direct the individual to Ste 644.

TEMPORARY RESTRAINING ORDERS (TRO) PROCEDURES

Here at HMC, we work hard to cultivate a comfort zone that supports a positive learning experience. HMC recommends that you share your Temporary Restraining Order, (TRO) to maintain that positive learning experience.

- I. If TRO violator is found on campus:
 - a. Confirm the identity of the violator.
 - b. Call 9-1-1 and provide details regarding the location:
 - i. 1221 Kapiolani Blvd.
 - ii. Floor / Suite Number/ Location.
 - c. Notify HMC'S senior administrator on campus.
- II. TRO bearer shall:
 - a. Be located and notified in person that a TRO violator has been identified on campus.
 - b. If TRO bearer's safety is in question, a campus representative shall escort the individual to a secure location.
 - c. Wait for the authorities to arrive.
 - d. Upon receiving restraining order information from a student, deliver a copy to the senior administrator on campus who will bring it to the attention of the campus leadership team. A copy will be maintained on file until the individual has completed HMC's education plan or until TRO expires.
- III. The senior administrator on campus shall:
 - a. Receive TRO's information and maintain confidential record keeping of TROs (TEMPORARY RESTRAINING ORDERS).
 - Maintain confidentiality of TRO's by disclosing ONLY on a "Need-to-Know" basis with staff.
 - c. Maintain situational awareness and direct communication as needed in the case of a TRO violation.
- IV. The senior administrator on campus shall:
 - a. Assist in directing TRO bearer to a safe location.

DISRUPTIVE OR SUSPICIOUS INDIVIDUAL PROCEDURES

Safety is the number one priority here on campus. Please ensure you reference HMC's <u>SAFETY AND SECURITY CALL LIST</u> (included above on page 2) if ever you feel unsafe on our campus. In responding to a disruptive or suspicious individual, caution should be taken, to ensure the situation does not escalate. Students are asked to report any disruptive behavior or suspicious activity to the proper authorities provided on campus. If the disruptive behavior is from an HMC Student, the senior administrator on campus will determine the best cause of action to keep students on their learning path.

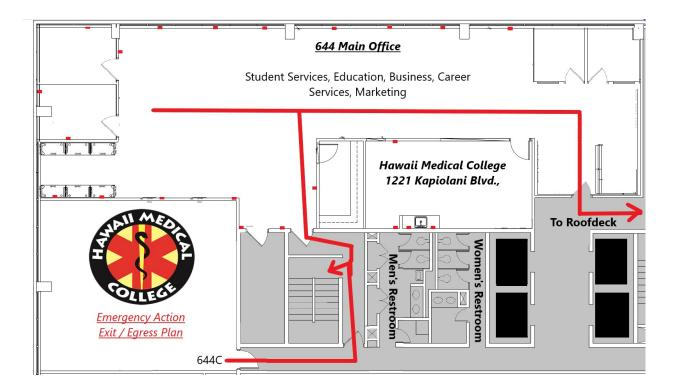
- I. Upon receiving a report of a disruptive of suspicious individual the senior campus administrator shall:
 - a. Collect and record details.
 - b. Assess the situation.
 - c. Call proper authorities.
- II. The senior administrator on campus shall:
 - a. Assist in gauging the situation and aid in de-escalation.
 - b. Collect and record details.
 - c. Determine the best cause of action for the student body.
 - d. Report incidents to proper authorities.
 - e. Turn over notes and documentation to designated member of the leadership team.

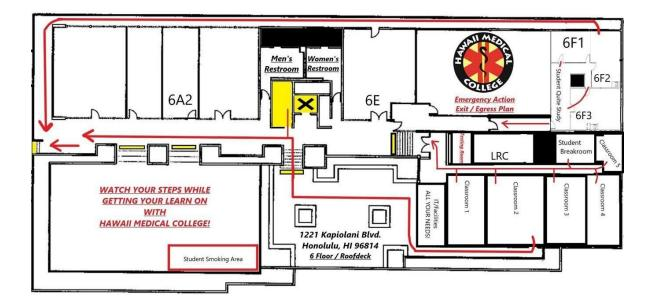
FIRE EVACUATION PROCEDURES

The fire alarm system on campus is maintained by building management. This ensures the safety of all individuals operating on campus. In the event of a fire drill, ample notification will be provided to ensure the fire drill is run in the proper manner and minimal impact to class schedules. If anyone on campus discovers a fire or emergency that warrants sounding the fire alarm, do not attempt to combat the fire unless you have been trained by the proper authorities, Call 911. In the event of an emergency evacuation:

- I. HMC staff shall:
 - a. Evacuate the building according to the emergency action plan in your location without delay.
 - b. Assemble with department directors at the Emergency Evacuation Assemble Location to ensure 100% evacuation of departmental staff.
- II. HMC agents on campus shall:
 - a. Guide student body to nearest emergency exit.
 - b. Once at Emergency Evacuation Assemble Location, facility will take attendance of student body to ensure 100% accountability and give the senior administrator on campus the attendance sheets.
- III. HMC student body shall:
 - a. Exit the building slowly and calmly according to the emergency action plan in your location without delay.
 - b. Assemble at Emergency Evacuation Assemble Location where your instructor will take attendance.
- IV. ALL persons on campus remember in the event of a fire:
 - a. Call 911 and sound the alarm.
 - b. If possible, close all doors and windows.
 - c. Crawl low to the ground when smoke is present.
 - d. Know the location of enclosed stairwells and building exits.
 - e. If escape routes are blocked by heat or heavy smoke, seek an area of refuge or remain in your room with the door closed until help arrives.
 - f. Clear building access for fire department response.
 - g. Faculty members with class in session shall take attendance and report it to a senior administrator on campus.
 - h. The senior administrator on campus shall direct responding fire officials to the fire scene.
 - i. Move away from the building entrance and fire department access.
 - j. DO NOT obstruct fire hydrants.
 - k. **DO NOT RE-ENTER the building** for any reason until otherwise directed by the emergency responders.

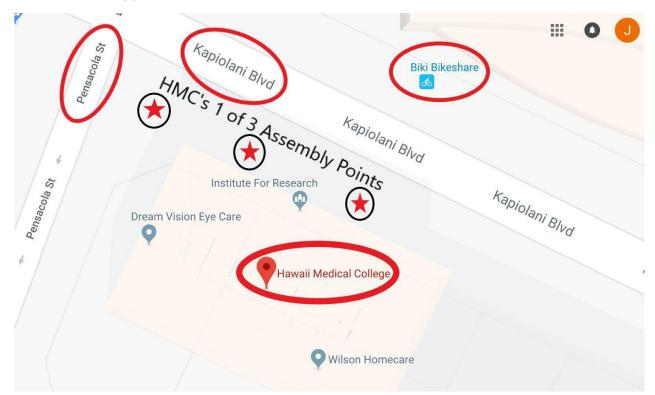
EMERGENCY ACTIONS EXIT/EGRESS PLANS





EMERGENCY EVACUATION ASSEMBLE LOCATION

- I. Meet at the corner of Pensacola and Kapiolani Blvd
- II. All departmental directors and instructors on hand must account for all personnel/students at the assembly point!



III. <u>DO NOT RE-ENTER</u> the building for any reason! The senior administrator on campus will notify the emergency response team of any missing persons.

BOMB THREAT, SUSPICIOUS PACKAGE OR EXPLOSION

Phone threats are real today; HMC provides a (Bomb Threat Procedures) the following plan if you encounter such a threat. If you experience a suspicious package or a bomb threat received by e-mail, phone or in person. <u>Please</u> follow these provided guidelines:

- I. Bomb threat (via telephone):
 - a. Take notes. Ask questions:
 - i. Where is the bomb located (building, floor, room, etc.)?
 - ii. When will it go off?
 - iii. What does it look like?
 - iv. What kind of bomb is it?
 - v. What will make it explode?
 - vi. Did you place the bomb?
 - vii. If you choose to listen and record, then follow these steps:
 - 1. Does the voice sound familiar to you? If so, who does it sound like?
 - 2. Is the voice male or female?
 - 3. Estimated age of the caller
 - 4. Any background noises?
 - viii. Why?
 - ix. What is your name?
 - x. Follow <u>Bomb Threat Procedures</u> included below (next page)
- II. Suspicious package:
 - a. Notify proper authority SAFETY AND SECURITY CALL LIST
 - b. Evacuate in accordance with building in accordance with emergency action plan
 - c. Once at Emergency Evacuation Assemble Location, facility will take attendance of student body to ensure 100% accountability of student body currently on campus.
- III. Bomb threat received by e-mail:
 - a. Notify proper authority <u>SAFETY AND SECURITY CALL LIST</u> (page 2)
 - b. Do not delete the message.
- IV. Unknown explosions:
 - a. Notify proper authority <u>SAFETY AND SECURITY CALL LIST</u> (page 2)
 - b. If possible, evacuate in accordance with emergency action plan. Once at Emergency Evacuation Assemble Location, facility will take attendance of student body to ensure 100% accountability of student body currently on campus.

BOMB THREAT PROCEDURES

This quick reference checklist is designed to help employees and decision makers of commercial facilities, schools, etc. respond to a bomb threat in an orderly and controlled manner with the first responders and other stakeholders.

Most bomb threats are received by phone. Bomb threats are serious until proven otherwise. Act quickly, but remain calm and obtain information with the checklist on the reverse of this card.

If a bomb threat is received by phone:

- 1. Remain calm. Keep the caller on the line for as long as possible. DO NOT HANG UP, even if the caller does.
- 2. Listen carefully. Be polite and show interest.
- 3. Try to keep the caller talking to learn more information.
- 4. If possible, write a note to a colleague to call the authorities or, as soon as the caller hangs up, immediately notify them yourself.
- 5. If your phone has a display, copy the number and/or letters on the window display.
- 6. Complete the Bomb Threat Checklist immediately. Write down as much detail as you can remember. Try to get exact words.
- 7. Immediately upon termination of call, DO NOT HANG UP, but from a different phone, contact authorities immediately with information and await instructions.

If a bomb threat is received by handwritten note:

- Call
- · Handle note as minimally as possible.

If a bomb threat is received by e-mail:

- Call
- Do not delete the message.

Signs of a suspicious package:

| • | No return | address | • | Poorly | handwritten |
|---|-----------|---------|---|--------|-------------|
|---|-----------|---------|---|--------|-------------|

- Excessive postage Misspelled words
- Stains • Incorrect titles
- Strange odor Foreign postage
- Strange sounds Restrictive notes
- Unexpected delivery

* Refer to your local bomb threat emergency response plan for evacuation criteria

DO NOT:

- Use two-way radios or cellular phone. Radio signals have the potential to detonate a bomb.
- Touch or move a suspicious package.

WHO TO CONTACT (Select One)

- 911
- Follow your local guidelines

For more information about this form contact the DHS Office for Bombing Prevention at OBP@dhs.gov

Homeland Security

2014

BOMB THREAT CHECKLIST

Ask Caller:

DATE:

TIME

TIME CALLER HUNG UP:

PHONE NUMBER WHERE CALL RECEIVED:

 Where is the bomb located? (building, floor, room, etc.)

When will it go off?

· What does it look like?

• What kind of bomb is it?

• What will make it explode?

Did you place the bomb? Yes No

• Why?

• What is your name?

Exact Words of Threat:

Information About Caller:


Where is the caller located? (background/level of noise)

Estimated age:

Is voice familiar? If so, who does it sound like?

| • | Other | po | ints |
|---|-------|----|------|
| | | | |

12



ACTIVE SHOOTER ON CAMPUS

The following guidance is provided in the case of an active shooter entering 1221 Kapiolani Blvd. Hawaii Medical College has developed a safe and secure place to further your education. We do, however, provide guidance if such an event were to happen.

Please take the time online to watch the YouTube video entitled: <u>RUN. HIDE. FIGHT.®</u> <u>Surviving an Active Shooter Event - English (video)</u>

A short 5-minute YouTube video and review of the <u>Active-Shooter Pocket Card 508</u> that provides you guidance in the event an active shooter is found on campus.



Additional Guidance can be found on The Department of Homeland Security's webpage.

EMERGENCY PREPAREDNESS

Hawaii Medical College supports the Hawaii Emergency Management Agency and the Agency's Oahu <u>Emergency Preparedness Handbook</u> published on 11/11/2017. In addition, HMC stands behind the City and County of Honolulu's Department of Emergency Management's campaign "<u>Prepare. Plan. Stay Informed.</u>"

- Make a Plan If you have a family you support, make sure every member knows and understands the plan.
- **Pack a Kit** Have the proper tools on hand to support your family (i.e. Water, Food, Snacks, Light, and Power)
- Stay Informed Find a radio, TV, or news outlet and STAY INFORMED.

Hawaii Medical Colleges use your Online Learning Portal <u>https://learn.hmi.edu</u> to disseminate emergency information. In the case of emergency, HMC will place all school closures that are not in line with the course catalog on the campus's home page.

To prepare your family, City and County of Honolulu's Department of Emergency Management recommend the following radio stations to stay up to date in all new developments in the case of an emergency on Oahu:

- KSSK-AM 590 kHz; FM 92.3 MHz
- KRTR-FM 96.3 MHz
- KZOO-AM1210 kHz (Japanese)
- KREA-AM 1540 kHz (Korean)
- KNDI-AM 1270 kHz (Multi-Cultural Radio: Ilocano, Tagalog, Cantonese, Mandarin, Okinawan, Vietnamese, Laotian, Hispanic, Samoan, Tongan, Marshallese, Chuukese, Pohnpeian, and English)

Any class time missed due to a local emergency; Hawaii Medical College will assess on a case-by-case basis.

DISRUPTION TO INSTRUCTION/ACCESS TO CLASS

The school will handle emergencies regarding HMC's ability to continue its mission of educating students. HMC runs classes in 2 primary modalities, online (IDL) and in a traditional, face-to-face clinical experience. As such, some commentary is required to address circumstances when disruption to our electrical and /or telecommunications infrastructure occurs and when transport to and from our campus clinical labs is disrupted.

- For clinical classes, lab sessions will be rescheduled after the event to ensure the number of hours for the class is met. This might mean that students will have to accommodate this rescheduling on different days than they are usually scheduled for.
- For IDL classes, flexibility for missed due dates will be offered to students negatively impacted by a systemic event. This should include flexibility for due dates for a class and consideration for an incomplete grade, if necessary.

SUMMARY

In conclusion, Hawaii Medical College stands behind, "The *sooner* you report *it*, the *sooner* we can support your *goals*. Keep a positive mindset:

- Be a good student
- **Do** the homework
- <u>Have</u> the job you have dreamed of